Oracle Text

An Oracle Technical White Paper June 2007



NOTE:

The following is intended to outline our general product direction. It is intended for information purposes only, and may not be incorporated into any contract. It is not a commitment to deliver any material, code, or functionality, and should not be relied upon in making purchasing decisions. The development, release, and timing of any features or functionality described for Oracle's products remains at the sole discretion of Oracle.

Text is Everywhere4Oracle Text5Architecture6Datastore6Default Datastore7File Datastore7URL Datastore7
Architecture
Datastore
Default Datastore
File Datastore7
URL Datastore7
User Defined Datastore7
Filter7
Sectioner7
Lexer
Lexer Preferences
Language Specific Functionality8
Western Languages
Multi-Byte Languages9
Indexing Engine
Benefits of Integrated Text Search Capability9
Oracle Text Features
Index Types10
Substring and Prefix indexes11
Maintaining Indexes and Synchronization
Parallel Indexing
Locally Partioned Indexes4
Query Operators4
Internationalization6
Document Services7
Highlighting7
Markup
Snippet8
Theme Extraction
Gist Generation
Advanced Features
Classification and Clustering8
Knowledge Base
Using Oracle Text
Creating Indexes with Oracle Text

Optimizer Hints	
XML Support	
Searching for content and structure in XML documents	
Oracle Secure Enterprise Search	16
What's new in Oracle Text 11g?	
Performance	
Minimization of application downtime	16
Internationalization	16
Ease of Maintenance	17

INTRODUCTION

Oracle Text, Oracle's integrated full-text retrieval technology, is part of the Oracle11g Standard and Enterprise Editions. Oracle Text uses standard SQL to index, search, and analyze text and documents stored in the Oracle database, in files, and on the Web. Oracle Text can perform linguistic analysis on documents; search text using a variety of strategies including keyword searching, contextual queries, Boolean operations, pattern matching, mixed thematic queries, HTML/XML section searching, etc. Oracle Text excels at mixed queries, i.e. those that involve structured relational attributes as well as text.

Oracle Text can render search results in various formats including unformatted text, HTML with term highlighting, and original document format. Oracle Text supports multiple languages and uses advanced relevance-ranking technology to improve search quality.

Text is Everywhere

Over the last decade, organizations have invested heavily in systems that enable rapid access to structured data stored in database systems. However, this data represents a fraction of all corporate information. A far larger volume exists as text - in documents, web pages, manuals, reports, email, faxes, and presentations. These valuable sources of business information are often inaccessible and not managed in a cost-effective manner. Users accessing organization information - whether they are employees visiting an intranet portal or buyers browsing a catalog - need sophisticated support from text search infrastructure to find what they want. Text is underutilized in many organizations. Text assets are no longer static, physical entities. Current technology allows companies to create globally interconnected systems that store text information drawn from many sources. Important text assets may be hidden because it's difficult to find them. Poor search quality is expensive.

Unlocking the value of an organization's textual information has been a long term challenge. Historically, text has been seen to require a different set of technologies for retrieval and management than other business data. This misperception has burdened organizations with multiple storage and retrieval systems, and also multiple development environments. This has stood in the way of effectively integrating all of the corporation's information assets. As a legacy of this misperception, many companies today buy different products for solving their text searching needs and their structured data (database) searching needs. Not only is this approach costly over the lifecycle of purchasing, integrating, operating and maintaining different products, but it also results in poor performance and a high latency in development of applications. Further, purveyors of specialty servers can seldom deliver the high reliability, throughput and multi-platform scalability of an enterprise database. What if it were possible to extend the power and advantages of relational database systems to all corporate information, including text and other unstructured data? After all, text data is real data that warrants the infrastructure of a real database and proven tools for application development. In this white paper, we look at such an approach in the form of Oracle Text.

ORACLE TEXT

Oracle Text offers a complete text search solution. Oracle Text is included with both the Oracle11g Standard and Enterprise Editions. For users of an Oracle database, Oracle Text eliminates the need to buy and integrate a different Text searching product.

Oracle Text provides specialized text indexes for traditional full text retrieval applications œ such as - website searching, e-business catalogs, document classification and routing applications, text warehousing, document libraries and archives.

Oracle Text can filter and extract content from different document formats. It supports a large number of document formats including popular ones like the Microsoft Office file formats, the Adobe PDF family of formats, HTML and XML.

Oracle Text offers the best multilingual set of features in the market - supporting search across documents in western languages (English, French, Spanish, German, etc.), Japanese, Korean, Traditional and Simplified Chinese.

As part of Oracle11g, Oracle Text transparently integrates with and benefits from a number of key enterprise features such as

Data partitioning (for higher throughput and availability)

- Real application clustering or parallel server (for the highest server scalability)
- Automatic query optimization
- Tools and development environments
- Administration and manageability
- Integrated security

These aspects of integration are also greatly beneficial to system administrators, who do not have to undergo a paradigm shift to learn to manage and organization's text assets. Oracle Text is a core piece of other Oracle products like Oracle Application Server Portal, Oracle E-Business Suite, Oracle eXchange, Oracle Secure Enterprise Search, and Oracle Content Database.

All of the search capabilities of Oracle's own internal and external web sites are powered by Secure Enterprise Search, which uses Oracle Text as its core search technology.

Architecture

This section looks at the mechanism for processing text with Oracle Text. This process can be considered as a pipeline (Figure 1). This section discusses each stage, and considers some of the options available at that stage

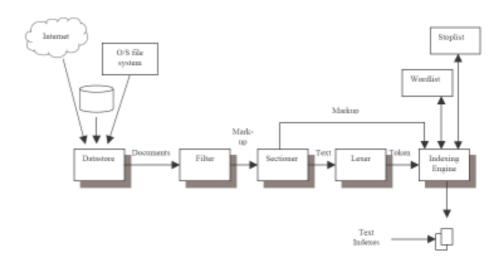


Figure 1: Indexing Architecture

Datastore

The datastore defines from where the text to be indexed should be fetched. Provided datastores allow for text which is stored within a database, on a file system, or accessed remotely via the HTTP protocol (the URL datastore). Custom datastores may be defined which fetch the data from a location, protocol or application of the customer's choice.

Default Datastore

The default datastore is in the database itself. Text may be stored in a VARCHAR2 column (up to 4000 characters), or in a CLOB (Character Large Object) column. Formatted text (such as Word or PDF documents) can be stored in BLOB (Binary Large Object) columns.

File Datastore

Text to be indexed is stored on any file system which is accessible to the database server. The name or path to the file is stored in the database, typically in a VARCHAR2 column.

URL Datastore

The database contains an HTTP protocol URL, and the text to be indexed is fetched directly from the URL at indexing time.

User Defined Datastore

A PL/SQL procedure is specified, which will be called for each row in the table being indexed. The PL/SQL procedure may, in turn, call other language programs such as Java (directly, if running in the database) or C/C++ programs via the EXTPROC external procedures mechanism. This gives the customer complete control over what gets indexed.

Filter

The filter stage is responsible for processing "formatted" documents such as Microsoft Office files or PDF documents. The built-in AUTO_FILTER recognizes all common document formats and can translate them into indexable HTML text.

Application developers may replace the filter stage with their own custom-built filter, or a filter purchased from a third-party.

A custom filter is simply an executable program or script that takes two arguments, the first being the file containing the formatted input text, and the second being the name of the file where the filtered output should be written. If required, a custom filter can call the standard —autorecognize" filter. This allows it to process any file formats unique to the business, but pass on any standard file formats to the standard filter.

Sectioner

The sectioner object is responsible for identifying the containing section(s) for each text unit. Typically, these sections will be predefined HyperText Markup Language (HTML) or eXtensible Markup Language (XML) sections. Optionally, the sectioner can process all tags as sections delimiters. For example: <TITLE>XML Handbook</TITLE>. This allows search between tags using the WITHIN operator. Use of the WITHIN is illustrated in the section on XML searching.

Lexer

The lexer's job is to separate the sectioner's output into words or tokens. In the simplest case for a Western European language, the lexer just splits text into uninterrupted strings of alphanumeric characters. So the string:

Aha! It's the 5:15 train, coming here now!

would be split into the words, minus any punctuation or special symbols:

aha it s the 5 15 train coming here now

The lexer typically removes stopwords, which are common words defined by the application developer; or taken from a default list. That would likely reduce the

list above to:

aha * * * 5 15 train coming * now

Note the asterisks representing removed stopwords. Although they are not actually indexed, the presence of a stopword at the position is noted in the index. In a search, any stopword will match that word when used as part of a phrase. For example, "kicking the ball" will match "kicking a ball" but will not match "kicking ball".

The set of stopwords may be specified by the application developer, who can also choose to explicitly define all numbers as stopwords.

Lexer Preferences

There are many options available for fine-tuning the lexer. For example, the developer can choose that an index should be case sensitive or case insensitive, and can choose whether particular characters should split tokens or be indexed as part of them – for example, should "PL/SQL" be indexed as two terms "PL" and "SQL" or the single string "PL/SQL".

Language Specific Functionality

Western Languages

- Base Letter Conversion For accented characters, it is possible to "normalize" them to their non-accented form. Thus, a search for "acción" would match "accion" and "acción".
- Alternate Spelling Some languages, such as German, have alternate ways of spelling words with accented characters. For example, the words

"Muenchen" and "München" are considered identical. If the alternate spelling index option is chosen, then both of these words will be indexed as "Muenchen". The same transformation is applied at query time, so a search for either term will match "Muenchen" in the index.

 Compound Word Processing - Oracle Text contains technology for processing compound words in German and Dutch languages. Such words are broken down into their component forms for the index.

Multi-Byte Languages

Symbolic languages do not have space delimited —words" in the same way as western languages. Different rules are required to decide how to index groups of characters. Oracle Text provides special lexers for Chinese, Japanese, and Korean texts. The following command shows how to set the Japanese lexer:

ctx_ddl.create_preference('JAPANESE_LEXER','japanese_vgram_lexer')

It is also possible to build multi-lingual search applications. If the language of the documents are known in advance, a particular database column can be designated as the LANGUAGE column at indexing time. If the language of the documents is not known, the new AUTO_LEXER may be used, which provides automatic language recognition, and extensive segmentation and stemming capabilities for multiple languages.

Indexing Engine

The indexing engine creates the inverted index that maps tokens to the documents that contain them. In this phase, Oracle Text uses - if specified - a *stoplist* where users can specify words or themes which should be exluded from the text index.

The final output of the pipeline is an *inverted index*. This is a list of the words from the document, with each word having a list of documents in which it appears. It is called inverted because it is the inverse of the normal way of looking at text, which is a list of documents where each document contains a listof words.

Benefits of Integrated Text Search Capability

Oracle 11g provides an extensibility framework that enables developers to extend the data types understood by the database kernel. Oracle Text uses this framework to fully integrate the text indexes with the standard Oracle query engine. This means the user has:

- A single repository for all data (text and structured) instead of two. This is easy to maintain, backup, etc.
- Indexes in the same repository. This makes for efficient processing of text and mixed queies.
- A single API for developing applications.

• Integrationb with the Oracle SQL execution engine and query plan optimizer.

The Cost Based Optimizer must be able to choose the fastest execution plan based on the run-time properties of the query. Thus, Oracle Text offers two distinct methods to evaluate a text predicate against a column:

- The extensibility framework can set up the Text index as a row source and pipeline ROWIDs satisfying the predicate to the kernel.
- The extensibility framework can answer the question "does the row with this ROWID satisfy the predicate?" (A *functional invocation* of the index)

To summarize, the advantages of integration are apparent:

- Low Cost Oracle Text is part of the Oracle11g Enterprise and Standard Editions. There are no separate products to buy or integrate.
- High Performance The database will choose the fastest plan to execute queries that involve both text and structure content.
- High Integrity

•

Since text is stored in the database it inherits all the integrity benefits œ for example, any update to the database can be reflected to the text search functionality, which means users can get an integrated, holistic view of all their data.

• Low complexity

Text is treated just like structured data. It is easy to develop and integrate text search applications with existing systems.

Superior Manageability

Oracle Text can be managed from standard enterprise management tools, leveraging commonly available administrators' skills.

• Security Oracle Text leverages the security features of the database.

Oracle Text Features

In this section we describe in detail the main features of Oracle Text.

Index Types

Oracle Text provides three types of indexes that cover all text search needs: standard, catalog, and classification. Table 1 shows an overview of the three index types.

• Standard index type for traditional full-text retrieval over documents and web pages. The context index type provides a rich set of text search

capabilities for finding the content you need, without returning pages of spurious results.

- Catalog index type the first text index designed specifically for eBusiness catalogs. The ctxcat catalog index type provides flexible searching and sorting at web-speed.
- Classification index type for building classification or routing applications. The ctxrule index type is created on a table of queries, where the queries define the classification or routing criteria.

Index Type	Application Type	Query Operator
CONTEXT	Use this index to build a text retrieval application when your text consists of large coherent documents You can index documents of different formats, such as MS Word, HTML, XML or plain text . With a CONTEXT index you can customize your index in a variety of ways.	CONTAINS
CTXCAT	Use this index type to index small text fragments such as item names, prices and descriptions that are stored across columns. Particularly suited to mixed queries.	CATSEARCH
CTXRULE	Use a CTXRULE index to build a document classification application. The CTXRULE index is an index created on a table of queries, where each query has a classification. Single documents (plain text, HTML or XML) can be classified using the MATCHES operator.	MATCHES

Table 1: Index Type Overview

Substring and Prefix indexes

Oracle Text also provides substring and prefix indexes with the CONTEXT index type. Substring indexing improves performance for left-truncated or doubletruncated wildcard queries. Prefix indexing improves performance for right truncated wildcard queries.

Maintaining Indexes and Synchronization

In 11g users can specify at index creation the index update preference: manually, on commit, or at regular intervals. Users can also specify a transactional text index, where documents are searchable immediately after being inserted or updated. Note that the catalog index type - designed specifically for the short pieces of text typically found in eBusiness catalogs – is always transactional and needs no synchronization.

Parallel Indexing

Parallel indexing can take advantage iof hardware when you have multiple CPUs.

Parallel index creation is useful for

- Performance improvement
- Data Staging
- Rapid initial deployment of applications based on large data collections
- Application testing, when users need to test different index parameters and schemas while developing an application

The following example creates a text index with degree 3:

CREATE INDEX myindex ON docs(tk) INDEXTYPE IS ctxsys.context PARALLEL 3;

Figure 2 shows how the text index creation works in parallel. The Oracle Parallel facility splits up the table into pieces (portions) according to the degree of parallelism. Each parallel slave works on one portion of the table.

Creating a Text Index in Parallel

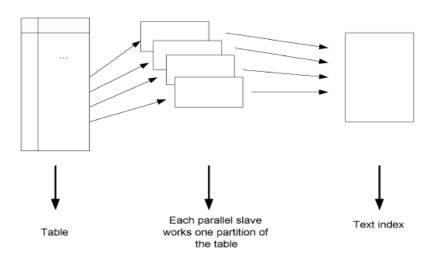


Figure 2: Creating a text index in parallel

Locally Partioned Indexes

It is possible to create a text index on a local partition basis – effectively each partition of the base table has its own index, and queries which span two or more partitions will access all the necessary local indexes. The major benefits of this approach are:

- Managability. An administrator can decide how to partition the index, which partitions are online/offline, which partitions to backup, etc.
- Performance. There is a tremendous improvement in scalability under certain circumstances with locally partitioned indexes.

Query Operators

Oracle Text can intelligently process search queries using several strategies:

- Keyword searching. Searching for keywords in a document. User enters one or more keywords that best describe the query.
- Context queries. Searching for words in a given context. User search for text that contains words near to each other.
- Boolean operations. Combining keywords with Boolean operations. User can express a query connecting Boolean operations to the keywords.
- Linguistics features. Using fuzzy and other natural language processing techniques. User searches for text that is about something.
- Pattern matching. Retrieval of text that contains a certain property. User searches for text that contains words that contain a string.

Table 2 shows some of the query operators

Operator	Description
ABOUT	Performs a theme search where available, and increases the number of relevant documents returned from the query
ACCUMULATE (,)	Searches for documents that contain at least one occurrence of any of the query terms. Increases relevance as more terms are found.
AND (&)	Searches for documents which contains all the query terms
Broader Tem (BT, BTG, GTP, BTI)	Expands a query to include the term that has been defined in a thesaurus as a broader or higher level term.

EQUIValence (=)	Specifies alternate substitution terms in a query
FUZZY	Expands queries to include words which are spelled similarly, or sound similar to the specified term.
HASPATH	Finds all XML documents which contain a specified section path
INPATH	Searches within a particular path in an XML document
MDATA	Queries MDATA (MetaDATA) sections
MINUS (-)	Lower the relevance of documents that contain a particular term, but do not necessarily exclude them
Narrow Term (NT, NTG, NTP, NTI)	Expands a query to include all the terms which have been defined in a thesaurus as the narrower or lower level terms for a specified term
NEAR (;)	Returns a score based on the proximity of two or more query terms
NOT (~)	Exclude documents which contain a particular term (must be used in the form "term1 NOT term2" – you cannot just use "NOT term1")
OR ()	Find documents which contain at least one occurrence of any of the query terms.
Preferred Term (PT)	Replaces a term in a query with the preferred term that has been defined in a thesaurus for the term
Related Term (RT)	Replaces a term in a query with the related term that has been defined in a thesaurus for the term
Soundex (!)	Expands queries to include words which have similar sounds
Stem (\$)	Searches for terms which have the same linguistic root as the query term.

Stored Query Expression (SQE)	Calls a stored query expression created with the CTX_QUERY.STORE_SQE procedure
SYNonym	Expands a query to include all the terms that have been defined in a thesaurus as synonyms for the specified term
Threshold (>)	Eliminates documents in the result set that score below a threshold number. This operator at the query term level selects a document based on how a term scores in the document.
Translation Term (TR)	Expands a query to include all foreign language terms defined in a thesaurus
Translation Term Synonym (TRSYM)	Expands a query to include all the defined foreign equivalents of the query terms, thesynonyms of query term, and the foreign equivalents of the synonyms.
Top Term	Replaces a term in a query with the top term that has been defined for the term in the standard hierarchy in a thesaurus.
Weight (*)	Multiplies the score by the given factor (topping out at 100).
WITHIN	Narrows a query to a document section

Table 2: CONTAINS Query Operators Summary

Internationalization

As organizations operate globally, multilingual features become important for worldwide distributed operations. Enterprises portals, libraries or content management systems need to search across content that might be authored in different languages or encoded in different character sets. With the rise of XML, multilingual metadata and content search capabilities have come into sharper focus.

Oracle Text supports all Oracle NLS character-sets. For example, ASCII, UTF- 8, JA165JIS, GBK, BIG5, etc. Oracle Text supports search across documents in western languages (English, French, Spanish, German, etc.), Japanese, Korean, Traditional, and Simplified Chinese. With these multilingual features, users can develop cross-language search applications and:

• Mix languages within a document collection (e.g. Chinese and English documents).

• Use English to query e.g. Chinese terms or vice versa. The following query finds products whose description contains "monitor" or its Chinese equivalents.

```
select score(1), product_id, product_name
from product_information
where contains (product_description,
    'TRSYN(monitor, Chinese)',1)>0
order by score(1) desc
```

Document Services

Oracle Text provides highlighting, markup, snippet, themes, and gists as the main document services. This type of services can be very useful for browsing strategies and for document presentation. They also provide informative feedback to the user.

Highlighting

The highlight service takes a query string, fetches the document contents, and shows you which words in the document cause it to match the query.

Markup

Markup takes the highlight service one step further, and produces a text version of the document with the matching words marked up. Figure 3 shows a screenshot of an HTML document with the terms "Servlet" and "XSQL" highlighted

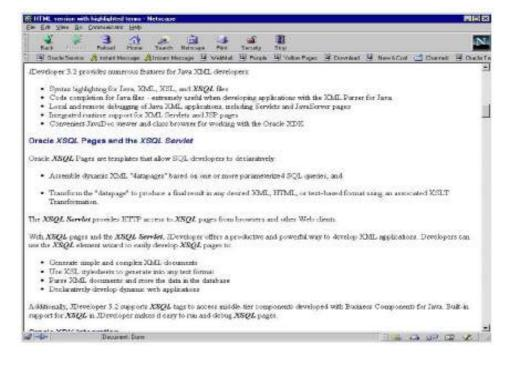


Figure 3: HTML Document with Highlighted Terms

Snippet

This document service is useful for producing a short piece of text with keywords highlighted. This is a very popular technique that gives the user an idea of what the document is about before open it. Figure 4 shows an example of you can use this service for presenting search results.

Oracle Developer Suite Features and Components
Oracle development tools - Oracle Developer Suite, Oracle JDeveloper, Forms, Designer, SCM, Reports, Disceverer, and more,
www.oracle.com/tools/tools_editions.html - 37 Kb - Cached Links
Oracle Discoverer Software
COMMUNITY Oracle Discoverer Standalone downloads Oracle Discoverer Desktop Edition 9.0.4 (Part of Oracle Developer
www.oracle.com/tools/tools_editions.html - 21 Kb - Cached Links
Oracle Application Server
Oracle Application Server 10g an application platform suite that offers full support for J2EE, high-speed caching, rapid application
enterprise portials, identity management, business
www.maile.com/topids/identity.management, business
www.maile.com/topids/identity.management, business

Figure 4: Document Snippet in Search Results Presentation

To supplement traditional text searching capabilities, Oracle Text provides advanced linguistic features. The linguistic features in the document services enable you to generate document themes or theme summaries, on-demand and perdocument.

Theme Extraction

A *theme* provides a snapshot that describes what the document is about. Rather than searching for documents that contain specific words or phrases, users can search for documents that are about a certain subject, even if that subject is not mentioned explicitly in the document. Theme queries return a hit list of those documents that are about the requested subject, along with a score that indicates how strongly each document reflects to the subject in question.

Gist Generation

A Generic Gist is a summary consisting of the sentences or paragraphs, which best represent the overall subject matter of the document. You can use the Generic Gist to skim the main content of the text, or assess your interest in the text's subject matter. You can generate paragraph-level or sentence-level gists. You can also generate "Point of View" gists, which shows the section of the document most relevant to one of the extracted themes of the document.

Advanced Features

Classification and Clustering

A document classification application is one that classifies an incoming stream of documents based on their content. These applications are also known as document routing or filtering applications. For example, an online news agency might need to classify its incoming stream of articles as they arrive into categories such as politics, economy, or sports.

Oracle Text offers a number of techniques for helping users chose the best strategy for classifying content.

The rule-based approach consists of users defining categories (rules) that explain why documents belong to them. Then with the CTXRULE index type, the application indexes the rules (queries) that define classifications or routing criteria. When documents arrive, the MATCHES operator can be used to categorize each document. Figure 8 shows the main structure of a classification

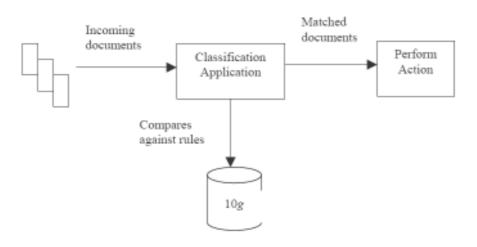


Figure 5: Structure of a Classification Application

The previous approach requires that user spend time refining queries and learning about the entire collection. For large data sets this approach doesn't scale up.

The classification training approach consists of users providing a set of sample documents from certain subjects. The CTX_CLS package then takes the training set and generates automatically rules that would identify documents in that subject area. There are two methods available: decision trees and support vector machines (SVM).

Converseley to classification, clustering is the *unsupervised* classification of patterns into groups. Oracle Text offers the CTX_CLS.CLUSTERING package for building clusters. The package automatically clusters a set of documents according to their semantic meanings. Each cluster contains a subset of documents of the collection. The document in a cluster is believed to be more similar with each other inside the cluster than with outside documents. There are two methods available: k-means for flat partitioning, and hierarchical clustering.

Knowledge Base

Oracle Text's knowledge base, contains over 400,000 concepts from very broad domains classified into 2000 major categories. These categories are organized hierarchically under six top terms: business and economics, science and technology, geography, government and military, social environment, and abstract ideas and concepts. Concept classification, choice of categories, and the hierarchical organization are all carefully designed for their usefulness in information retrieval rather than ontological purity, with a special focus on avoiding problems of semantic ambiguity. Users can extend and customize this knowledge base by adding new terms or redefining existing ones. For example, users can import a medical thesaurus and later extend the knowledge base.

Using Oracle Text

In this section, we present some syntax and usage samples for the major Oracle Text features described above.

Creating Indexes with Oracle Text

Let's assume the following table contains some typical product information:

describe product_information

Name	Null?	Туре
PRODUCT_ID	NOT NULL	NUMBER(6)
PRODUCT_NAME		VARCHAR2(50)
PRODUCT_DESCRIPTION		VARCHAR2(2000)
CATEGORY		NUMBER(2)
PRODUCT_STATUS		VARCHAR2(20)
LIST_PRICE		NUMBER(8,2)

We would like to create a text index on the PRODUCT_DESCRIPTION column to make it searchable. The index creation is a SQL statement:

CREATE INDEX description_idx ON product_information(product_description) INDEXTYPE IS CTXSYS.CONTEXT

Searching is also a SQL statement:

SELECT score(1), product_id, product_name
FROM product_information
WHERE CONTAINS
(product_description, 'monitor NEAR "high resolution"', 1)>0
ORDER BY score(1) DESC;

As discussed earlier, the text index structures are stored in the database. The Oracle Text index consists of four tables, referred to as the \$I, \$K, \$N and \$R tables respectively. The tables exist within the schema of the text index owner, and have names concatenated from DR\$, the name of the index, and the suffix (e.g. \$I).

The \$I table consists of all the tokens that have been indexed, together with a binary representation of the documents they occur in, and their positions within those documents. Each document is represented by an internal DOCID value.

The \$K table is an index-organized table (IOT) which maps internal DOCID values to external ROWID values. Each row in the table consists of a single DOCID/ROWID pair. The IOT allows for rapid retrieval of DOCID given the corresponding ROWID value.

The \$R table is designed for the opposite lookup from the \$K table - fetching a ROWID when you know the DOCID value.

The \$N table contains a list of deleted DOCID values, which is used (and cleaned up) by the index optimization process.

These tables are created for all CONTEXT indexes. Additionally, certain other tables may be created when particular options – such as substring indexes – are selected.

All sub-tables are created in the index-owners schema. They may be viewed using normal SQL commands, for example:

All sub-tables are created in the index-owners schema. They may be viewed using normal SQL commands, for example:

SQL> SELECT table_name FROM user_tables;

TABLE_NAME DR\$DESCRIPTION_IDX\$I DR\$DESCRIPTION_IDX\$K DR\$DESCRIPTION_IDX\$N DR\$DESCRIPTION_IDX\$R PRODUCT_INFORMATION

Optimizer Hints

We can also "hint" the database optimizer to improve query performance if we know ahead of time what plan is best:

```
SELECT /*+ index product_information description_idx */
score(1), product_id
FROM product_information
WHERE CONTAINS (
product_description, 'monitor NEAR "high resolution"', 1) > 0
AND list price < 500;</pre>
```

The last example uses standard SQL to mix a content-based predicate with a classical relational predicate.

We can see the explain plan for any type of query. For example:

```
SELECT score(0) scr, id, author, title
FROM docs
WHERE CONTAINS(text, 'money', 0) > 0 and id > 16
ORDER BY scr DESC;
      Execution Plan
Rows
0
      SELECT STATEMENT GOAL: CHOOSE
      SORT (ORDER BY)
0
0
      TABLE ACCESS (BY INDEX ROWID) OF 'DOCS'
     BITMAP CONVERSION (TO ROWIDS)
0
0
     BITMAP AND
0
     BITMAP CONVERSION (FROM ROWIDS)
0
      SORT (ORDER BY)
0
     DOMAIN INDEX OF 'DOCS TEXT'
0
      BITMAP CONVERSION (FROM ROWIDS)
      SORT (ORDER BY)
0
Ω
       INDEX (RANGE SCAN) OF 'SYS C001220' (UNIQUE)
```

We mentioned earlier that Oracle Text supports theme or concept-based retrieval using the ABOUT operator which extracts themes from free text queries to match against themes in the inverted index. For example a user can retrieve news articles about trains even if none of the documents contains the word "train".

```
SELECT id title
FROM news_table
WHERE CONTAINS(article'about(train) ' ) > 0;
```

334 Rail Transportation in Europe

All theme based features in Oracle Text - themes, ABOUT queries, gists, ABOUT query highlighting, and hierarchical query feedback - depend on the internal knowledge base.

The power of the Oracle database makes possible the construction of multidomain queries. For example, find the number of patients older than 50, that live within 35 km of Toronto, have had a family medical history of cancer and who smoke, and get their chest x-ray.

```
SELECT count(p) p.age p.xray
FROM patients p cities c
WHERE p.age > 50
AND c.name = 'Toronto'
AND SDO_WITHIN_DISTANCE(p.loc, o.loc '<= 35 km')
AND Contains(p.medical_history 'smoke AND cancer')>0
```

SDATA Sections

Тd

Title

New in Oracle Text 11g are SDATA (Structured **DATA**) sections. These sections are embedded in the text of a document – like field or zone sections – but unlike previous sections they may contain character, numeric or date information and may be searched using operators such as "greater than", "less than" and "between" as well as equality searches.

Here's an example of a query which makes use of SDATA query operators:

```
SELECT item_id FROM items WHERE
CONTAINS (description, 'racing and
SDATA(itemtype=''BOOK'') and SDATA(price<10)') > 0
ORDER BY price DESC
```

Note that we're now doing a range search as part of the text query. This is an entirely new feature, and one that will aid in many situations.

Composite Domain Indexes

Composite Domain Indexes use the same underlying technology as SDATA sections, but in an easier-to-use and more standard fashion.

First, a word on the terminology. A 'domain index' is a type of index for use with a particular type of data (in our case, textual data). A composite index in normal Oracle terms is an index that covers more than one column. So a Composite

Domain Index (CDI, for short) is a extension of the usual domain index to cover multiple columns.

Let's look at a typical "mixed" query which searches a text index and two structured colums:

```
SELECT item_id FROM items WHERE
CONTAINS (description, 'racing') > 0
AND itemtype = 'BOOK'
AND price < 10
ORDER BY price DESC
```

To create appropriate indexes for this query in previous versions we may have run the following SQL commands:

CREATE INDEX typeind ON items (itemtype) CREATE INDEX priceind ON items (price) CREATE INDEX descind ON items (description) INDEXTYPE IS ctxsys.context

In Oracle 11g we can do all we need with a single call:

```
CREATE INDEX compind ON items (description)
INDEXTYPE IS ctxsys.context
FILTER BY itemtype, price
SORT BY price
```

Oracle will now store price and itemtype information inside the text index. There is no need to modify our query (as we had to with SDATA) – the optimizer will realise that the query can be satisfied by the text index alone and will "push down" the filtering of rows into the text index processor, to get the right itemtype and price to satisfy the query. It will also request the text index to return rows correctly sorted, which is considerably more efficient than fetching all the rows from the database and sorting them afterwards.

XML Support

XML features include the operator WITHIN, nested section search, search within attribute values, mapping multiple tags to the same name, path searching using INPATH and HASPATH operators.

Let's use the following XML example to demonstrate Oracle Text's features.

```
<?xml version="1.0"?>
<FAQ OWNER="Billy Text">
<TITLE>Oracle Text FAQ</TITLE>
<DESCRIPTION>
Everything you always wanted to know about Text</DESCRIPTION>
<QUESTION>What is Oracle Text?
</QUESTION>
<ANSWER>
```

Oracle Text uses standard SQL to index search and analyze text and documents stored in the database files or websites. </ANSWER> </FAQ>

This allows the search:

SELECT title description
FROM FAQTable
WHERE CONTAINS(text'Oracle WITHIN QUESTION')> 0;

You can also search by attribute values:

SELECT title description
FROM FAQTable
WHERE CONTAINS(text'Billy WITHIN FAQOOWNER')> 0;

Path searching can be done as:

SELECT title description
FROM FAQTable
WHERE CONTAINS(text'Oracle INPATH(FAQ/TITLE)')> 0;

Path testing, which determines if a path exists, looks like:

SELECT title description
FROM FAQTable
WHERE CONTAINS(text'HASPATH(FAQ/TITLE/DESCRIPTION)')> 0;

Searching for content and structure in XML documents

Traditionally databases have allowed to search their content or their structure, but not both at the same time. Oracle provides unique features that enable querying for content and structure at the same time.

Oracle Text has two SQL functions existsNode and extract which operate on XMLType values:

- existsNode() : given an XPath expression, checks if the XPath applied over the document can return any valid nodes.
- extract(): given an XPath expression, applies the XPath to the document and returns the fragment as a XMLType.

We can combine the above functions with all the power of the Text query language for the content search. For example, we can search for those FAQs that contain "standard or SQL" in the answer tag and display the question.

```
select f.faq.extract('/FAQ/QUESTION/text()').getStringVal()
from faq f
where contains(faq, 'standard or SQL INPATH(FAQ/ANSWER)')>0
```

Oracle Secure Enterprise Search

Oracle Secure Enterprise Search is a product built using Oracle Text technology. Secure Enterprise Search is a complete application which provides comprehensive secure search over many sources. It provides the same easy-to-use interface available on the internet but gives you secure access to all of your organization's data sources—websites, file servers, content management systems, ERP and CRM systems, BI systems, and databases. Oracle SES provides better access to enterprise information, while protecting sensitive data from unauthorized users.

When should you choose Oracle Text, and when should you choose Secure Enterprise Search? Here's some differentiators to help you decide:

Oracle Text	Secure Enterprise Search
SQL based toolkit	End user application
Available in all databases	Uses embedded database
Partitioning, Replication, Real Application Clusters supported	Not currently available
No crawlers supplied	Many crawlers supplied
Full control over index options	Limited control over index options

What's new in Oracle Text 11g?

Here is a summary of New Features in Oracle Text 11g

Performance

- Improved query performance and scalability
- New SDATA sections and Composite Domain Indexes
- Increased number of partitions
- New parallel Optimize Index "rebuild" mode
- User-defined scoring mechanism

Minimization of application downtime

- Incremental indexing
- Online index recreation

Internationalization

- New AUTO_LEXER for sophisticated handling of many languages
- INDEX_STEMS feature now available for many more languages

Ease of Maintenance

- Enterprise Manager is extended with Oracle Text Manager, which allows you to
 - Monitor health of text indexes
 - Modify index settings
 - Generate index-level statistics about disk space, fragmentation, garbase, frequency of words, and more
 - Diagnose problems, and resume failed operations
 - Manage logs
- Usage tracking (allows you to quickly establish which features are in use for a specific installation)



Oracle Text June 2007 Author: Roger Ford

Oracle Corporation World Headquarters 500 Oracle Parkway Redwood Shores, CA 94065 U.S.A.

Worldwide Inquiries: Phone: +1.650.506.7000 Fax: +1.650.506.7200 oracle.com

Copyright © 2007, Oracle. All rights reserved.

This document is provided for information purposes only and the contents hereof are subject to change without notice. This document is not warranted to be error-free, nor subject to any other warranties or conditions, whether expressed orally or implied in law, including implied warranties and conditions of merchantability or fitness for a particular purpose. We specifically disclaim any liability with respect to this document and no contractual obligations are formed either directly or indirectly by this document. This document may not be reproduced or transmitted in any form or by any means, electronic or mechanical, for any purpose, without our prior written permission. Oracle is a registered trademark of Oracle Corporation and/or its affiliates.